ShoreTel IP Phone 420 Quick Reference

PHONE OPERATION

Place calls

Use the handset, the speakerphone, or a headset

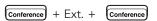
Make a blind conference call

Make a consultative conference call

Use the Directory

Dial from History

 (\P)) or (\bigcap) + Ext. Lift handset or press









Note: To close Directory or History, press that key again.

Answer calls

Answer a call

Answer call waiting (incoming call)

Answer an off-screen incoming call

Interact with calls

Adjust volume of handset, headset, or speakerphone when off hook; adjust ringer volume when on hook

Mute a call

Place a call on or off hold

Transfer a call (blind)

Transfer a call (with a consultation)

Divert an incoming call to Voicemail

Adjust the display contrast

VOICEMAIL

Log in to Voicemail Main Menu

Log in from another extension

Log in or out of workgroup

Lift handset or press (\blacktriangleleft) or (\frown)



Press blinking call appearance button

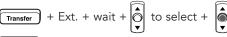






Hold

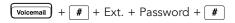












+ Password + # + $\boxed{7}_{pors}$ $\boxed{9}_{wxyz}$ $\boxed{3}_{DEF}$ + $\boxed{1}_{OF}$ $\boxed{2}_{ABC}$

Change Call Handling Mode

(Voicemail) + Password + (Voicemail) + (

Change extension assignment

+ Password + # + 7 3 1

Unassign extension assignment

Assign extension to external number

+ Password + # + 7 3 3 DEF

+ Password + $\begin{bmatrix} # \\ \end{bmatrix}$ + $\begin{bmatrix} 7 \\ PORS \end{bmatrix}$ $\begin{bmatrix} 3 \\ DEF \end{bmatrix}$ $\begin{bmatrix} 2 \\ ARC \end{bmatrix}$

OFFICE ANYWHERE CODES

Transfer a call + destination + # #

Conference a call + destination + * *

Hold a call Hang up

Access other star codes * + (star code from below)

QUICK REFERENCE OF COMMON STAR CODES

Park a call

* 1 2 + Ext. Unpark a call

* 1 3 + Ext. Pick up a remote extension

1 4 GHI Pick up the night bell

1 5 + Ext. Use the intercom

1 6 + Ext. Barge in 1 7 PARS + Ext. Silent monitor

1 8 + Hunt Group's Ext. Toggle hunt group status

* 1 9 + Ext. Whisper page * 2 ABC ABC Silent coach

TROUBLESHOOTING

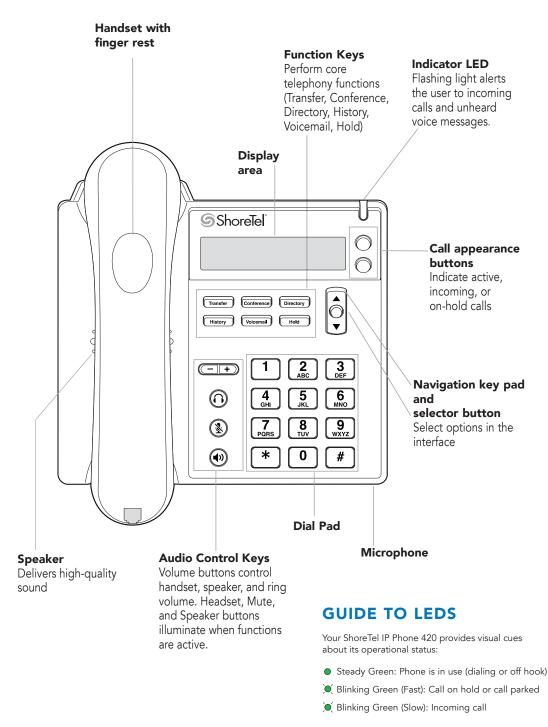
View phone information $+\begin{bmatrix} 4 \\ GHI \end{bmatrix}\begin{bmatrix} 6 \\ MNO \end{bmatrix}\begin{bmatrix} 3 \\ DEF \end{bmatrix}\begin{bmatrix} 6 \\ MNO \end{bmatrix}$ # (INFO#)

Reboot your phone

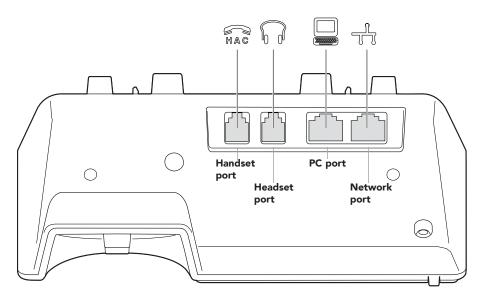
Note: For details about using the phone, see the ShoreTel IP Phone 420 User Guide.



ShoreTel IP Phone 420 Quick Reference



PORTS ON THE PHONE



STATUS ICONS

The following icons are displayed on the phone to indicate operational status:

- ♣ Off-screen call (on main display)
- Voicemail message indicator (on main display)
- Secure call
- Missed call (on main display and in History)
- Inbound call (in History)
- Outbound call (in History)
- Transferred call (in History)
- Workgroup Agent logged in
- Workgroup Agent logged out
- Workgroup Agent wrap up